

# SPECIFICATION FOR APPROVAL

Customer.	STD	
Description.	DC FAN	
Customer Part No		REV.
Delta Model No.	AFB02512HA-C	REV. 00
Sample Issue No		
Sample Issue Date.	JUL-10-2020	

PLEASE SEND ONE COPY OF THIS SPECIFICATION BACK AFTER YOU SIGNED APPROVAL FOR PRODUC-TION PRE-ARRANGEMENT.

APPROVED BY :

DATE:

Delta Electronics, Inc. HeTianXia High-Tech Industrial Park.

Shi Jie Town, Dong Guan City.

Guangdong Province, China. P. R. C.

TEL: 86-769-86329008

FAX: 86-769-86631589

Delta Electronics, Inc. HeTianXia High-Tech Industrial Park. Shi Jie Town, Dong Guan City. Guangdong Province, China. P. R. C.

TEL : 86-769-86329008 FAX : 86-769-86631589

## STATEMENT OF DEVIATION

DESCRIPTION :		

Delta Electronics, Inc. HeTianXia High-Tech Industrial Park. Shi Jie Town, Dong Guan City. Guangdong Province, China. P. R. C.

TEL : 86-769-86329008 FAX : 86-769-86631589

### SPECIFICATION FOR APPROVAL

Customer:	STD		
Description:	DC FAN		
Customer P/N:		I	REV:
Delta Model NO.:	AFB02512HA-C	Delta safety n	model NO.: AFB02512HA-C
Sample Rev:	00	Is	ssue NO:
Sample Issue Dat	te: JUL-10-2020	Q	Quantity:

#### 1. SCOPE:

THIS SPECIFICATION DEFINES THE ELECTRICAL AND MECHANICAL CHARACTERISTICS OF THE DC BRUSHLESS AXIAL FLOW FAN.

#### 2. CHARACTERS:

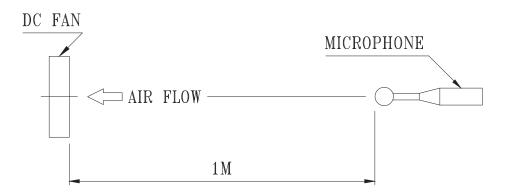
ITEM	DESCRIPTION
RATED VOLTAGE	12 VDC
OPERATION VOLTAGE	10.8 - 13.2 VDC
INPUT CURRENT(AVG.)	0.06 (MAX. 0.10) A SAFETY CURRENT ON LABEL :0.10 A
INPUT POWER(AVG.)	0.72 (MAX. 1.20) W
SPEED	10000±20% R.P.M.
MAX. AIR FLOW (AT ZERO STATIC PRESSURE)	0.052 (MIN. 0.041 ) M <sup>3</sup> /MIN. 1.84 (MIN. 1.44 ) CFM
MAX. AIR PRESSURE (AT ZERO AIRFLOW)	4.48 (MIN. 2.95 ) mmH <sub>2</sub> 0 0.176 (MIN. 0.116 ) inchH <sub>2</sub> 0
ACOUSTICAL NOISE (AVG.)	23.5 (MAX. 26.0) dB-A
INSULATION TYPE	UL: CLASS A

(continued)

DELTA MODEL: AFB02512HA-C

L	
INSULATION STRENGTH	10 MEG OHM MIN. AT 500 VDC (BETWEEN FRAME AND (+) TERMINAL)
DIELECTRIC STRENGTH	5 mA MAX. AT 500 VAC 50/60 Hz ONE MINUTE, (BETWEEN FRAME AND (+) TERMINAL)
LIFE EXPECTANCE (AT LABEL VOLTAGE)	30,000 HOURS CONTINUOUS OPERATION AT 40 °C WITH 15 ~ 65 %RH.
ROTATION	CLOCKWISE VIEW FROM NAME PLATE SIDE

- NOTES: 1. ALL READINGS ARE MEASURED AFTER STABLY WARMING UP THROUGH 10 MINUTES.
  - 2. STANDARD AIR PROPERTY IS AIR AT (Td) 25°C TEMPERATURE, (RH) 65% RELATIVE HUMIDITY, AND (Pb) 760 mmHg BAROMETRIC PRESSURE.
  - 3. THE VALUES WRITTEN IN PARENS, ( ), ARE LIMITED SPEC.
  - 4. ACOUSTICAL NOISE MEASURING CONDITION:



NOISE IS MEASURED AT RATED VOLTAGE IN FREE AIR IN ANECHOIC CHAMBER WITH MICROPHONE AT A DISTANCE OF ONE METER FROM THE FAN INTAKE.

DELTA MODEL: AFB02512HA-C

<b>3. MECHANICAL:</b>
-----------------------

	3-1.	DIMENSIONS ————	SEE	DIMEN	ISIONS	DR	AWI	NG
	3-2.	FRAME		- PLA	STIC U	J <b>L:                                    </b>	94V	′-0
	3-3.	IMPELLER		- PLA	STIC U	J <b>L:                                    </b>	94V	′-0
	3-4.	BEARING SYSTEM		- TWO	BALL	BEA	RIN	IGS
	3-5.	WEIGHT			8.0 GI	RAMS	S(R)	EF)
4.	ENVI	RONMENTAL:						
	4-1.	OPERATING TEMPERATURE		10 TO	+70	DEGI	REF	C C
	4-2.	STORAGE TEMPERATURE		40 TO	+75 ]	DEGI	REE	C C
	4-3.	OPERATING HUMIDITY			5 TO	90	%	RH
	4-4.	STORAGE HUMIDITY			5 TO	95	%	RH

#### 5. PROTECTION:

5-1. LOCKED ROTOR PROTECTION

IMPEDANCE OF MOTOR WINDING PROTECTS MOTOR FROM FIRE IN 96 HOURS OF LOCKED ROTOR CONDITION AT THE RATED VOLTAGE.

5-2. POLARITY PROTECTION

BE CAPABLE OF WITHSTANDING IF REVERSE CONNECTION FOR POSITIVE AND NEGATIVE LEADS.

6. RE OZONE DEPLETING SUBSTANCES:

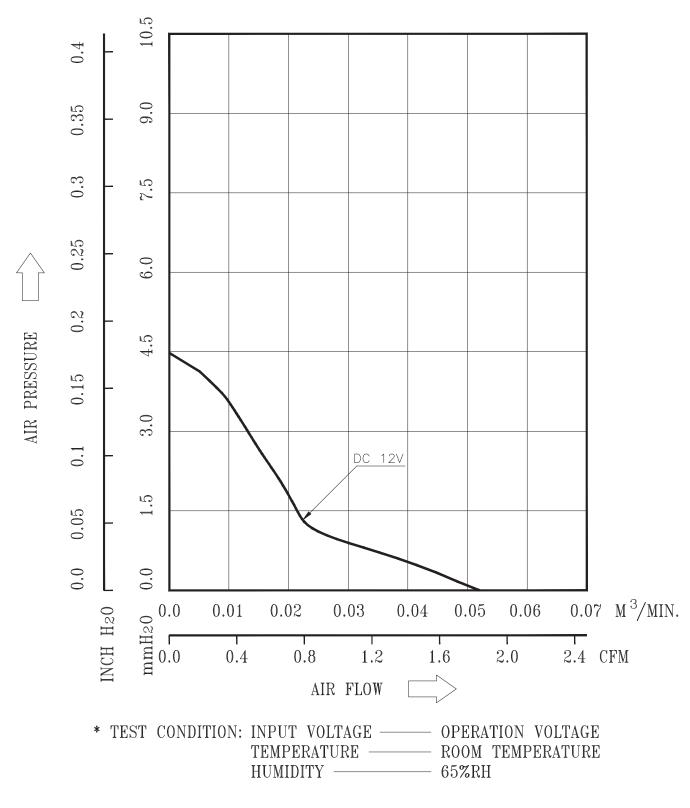
6-1. NO CONTAINING PBBs, PBB0s, CFCs, PBBEs, PBDPEs AND HCFCs.

7. PRODUCTION LOCATION

7-1. PRODUCTS WILL BE PRODUCED IN CHINA OR THAILAND .

DELTA MODEL: AFB02512HA-C

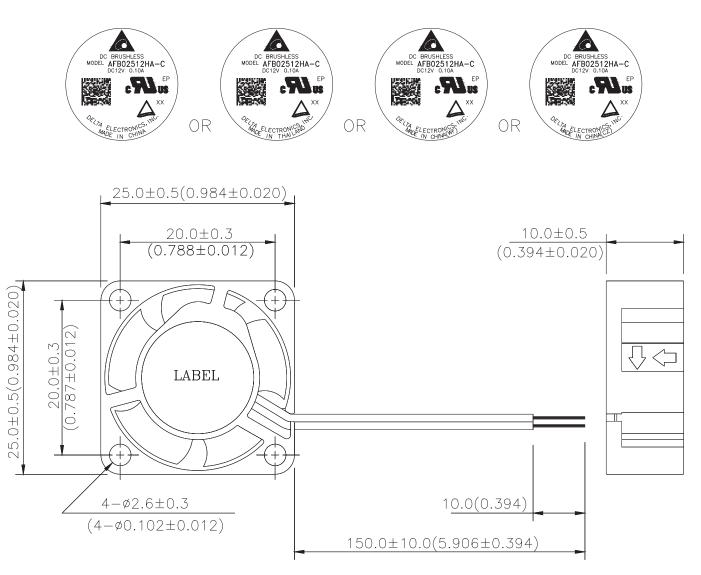
8. P & Q CURVE:



DELTA MODEL: AFB02512HA-C

9. DIMENSION DRAWING:

LABEL:



NOTES:

UNIE: mm(INCH)

- 1. LEAD WIRE: UL 1061 -F- AWG #28 BLACK WIRE NEGATIVE(-) RED WIRE POSITIVE(+)
- 2. THIS PRODUCT IS RoHS COMPLIANT.

A00



# **Application Notice**

- **1.** Delta will not guarantee the performance of the products if the application condition falls outside the parameters set forth in the specification.
- 2. A written request should be submitted to Delta prior to approval if deviation from this specification is required.
- 3. Please exercise caution when handling fans. Damage may be caused when pressure is applied to the impeller, if the fans are handled by the lead wires, or if the fan was hard-dropped to the production floor.
- 4. Except as pertains to some special designs, there is no guarantee that the products will be free from any such safety problems or failures as caused by the introduction of powder, droplets of water or encroachment of insect into the hub.
- 5. The above-mentioned conditions are representative of some unique examples and viewed as the first point of reference prior to all other information.
- 6. It is very important to establish the correct polarity before connecting the fan to the power source. Positive (+) and Negative (-). Damage may be caused to the fans if connection is with reverse polarity, if there is no foolproof method to protect against such error specifically mentioned in this spec.
- 7. Delta fans without special protection are not suitable where any corrosive fluids are introduced to their environment.
- 8. Please ensure all fans are stored according to the storage temperature limits specified. Do not store fans in a high humidity environment. We highly recommend performance testing is conducted before shipping, if the fans have been stored over 6 months.
- 9. Not all fans are provided with the Lock Rotor Protection feature. If you impair the rotation of the impeller for the fans that do not have this function, the performance of those fans will lead to failure.
- 10. Please be cautious when mounting the fan. Incorrect mounting of fans may cause excess resonance, vibration and subsequent noise.
- 11. It is important to consider safety when testing the fans. A suitable fan guard should be fitted to the fan to guard against any potential for personal injury.
- 12. Except where specifically stated, all tests are carried out at room (ambient) temperature and relative humidity conditions of 25°C, 65% RH. The test value is only for fan performance itself.
- 13. Be certain to connect an "4.7μF or greater" capacitor to the fan externally when the application calls for using multiple fans in parallel, to avoid any unstable power.