

SPECIFICATION FOR APPROVAL

Customer.	
Description. Superflo FAN	
Part No.	REV
Delta Model NoAUB0524MD	REV
Sample Issue No	
Sample Issue Date. JAN.28 2016	
PLEASE SEND ONE COPY OF T	HIS SPECIFICATION BACK
AFTER YOU SIGNED APPROVAL	FOR PRODUCTION PRE-
ARRANGMENT.	
APPROVED BY:	
DATE :	

DELTA ELECTRONICS, INC.
TAOYUAN PLANT
252, SHANG YING ROAD, KUEI SAN INDUSTRIAL ZONE TAOYUAN SHIEN, TAIWAN, R.O.C.
TEL:886-(0)3-3591968
FAX:886-(0)3-3591991

DELTA ELECTRONICS, INC. 252, SHANG YING ROAD, KUEI SAN TAOYUAN HSIEN 333, TAIWAN, R. O. C.

FAX: 886-(0)3-3591991

TEL: 886-(0)3-3591968

SPECIFICATION FOR APPROVAL

Customer:		
Description:	Superflo FAN	
Customer P/N:		REV:
Delta Model NO.:	AUB0524MD	Delta safety model NO.: AUB0524MD
Sample Rev:	01	Issue NO:
Sample Issue Date:	 ;	Quantity:

1. SCOPE:

THIS SPECIFICATION DEFINES THE ELECTRICAL AND MECHANICAL CHARACTERISTICS OF THE DC BRUSHLESS AXIAL FLOW FAN. THE FAN MOTOR IS WITH TWO PHASES AND FOUR POLES.

2. CHARACTERS:

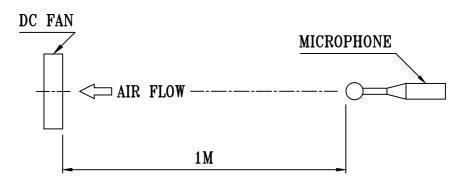
$\overline{}$ $\overline{}$ $\overline{}$ $\overline{}$ $\overline{}$ $\overline{}$ $\overline{}$ $\overline{}$ $\overline{}$	DESCRIPTION		
RATED VOLTAGE			
OPERATION VOLTAGE	14.0 - 27.6 VDC		
INPUT CURRENT	0.06 (MAX. 0.09) A SAFETY CURRENT ON LABEL: 0.09A		
INPUT POWER	1.44 (MAX. 2.16) W		
SPEED	4800 R.P.M. (REF.)		
MAX. AIR FLOW (AT ZERO STATIC PRESSURE)	0.379 (MIN. 0.336) M ³ /MIN. 13.39 (MIN. 11.86) CFM		
MAX. AIR PRESSURE (AT ZERO AIRFLOW)	$\begin{array}{cccccccccccccccccccccccccccccccccccc$		
ACOUSTICAL NOISE (AVG.)	28.0 (MAX. 32.0) dB-A		
INSULATION TYPE	UL: CLASS A		

(continued)

PART NO:	
DELTA MODEL: AUB0524MD	-
⊢ − − − − − − .	+
INSULATION STRENGTH	10 MEG OHM MIN. AT 500 VDC (BETWEEN FRAME AND (+) TERMINAL)
DIELECTRIC STRENGTH	5 mA MAX. AT 500 VAC 50/60 Hz ONE MINUTE, (BETWEEN FRAME AND (+) TERMINAL)
EXTERNAL COVER	OPEN TYPE
LIFE EXPECTANCE	50,000 HOURS CONTINUOUS OPERATION AT 40 °C WITH 15 ~ 65 %RH.
ROTATION	CLOCKWISE VIEW FROM NAME PLATE SIDE
OVER CURRENT SHUT DOWN	THE CURRENT WILL SHUT DOWN WHEN LOCKING ROTOR
LEAD WIRE	UL 1007 -F- AWG #24 BLACK WIRE NEGATIVE(-) RED WIRE POSITIVE(+)

NOTES: 1. ALL READINGS ARE MEASURED AFTER STABLY WARMING UP THROUGH 10 MINUTES

- 2. STANDARD AIR PROPERTY IS AIR AT (Td) 25°C TEMPERATURE, (RH) 65% RELATIVE HUMIDITY, AND (Pb) 760 mmHg BAROMETRIC PRESSURE.
- 3. THE VALUES WRITTEN IN PARENS, (), ARE LIMITED SPEC.
- 4. ACOUSTICAL NOISE MEASURING CONDITION:



NOISE IS MEASURED AT RATED VOLTAGE IN FREE AIR IN ANECHOIC CHAMBER WITH B & K SOUND LEVEL METER WITH MICROPHONE AT A DISTANCE OF ONE METER FROM THE FAN INTAKE.

A00

DELTA MODUSAMI	$\begin{smallmatrix} & & & & & & & & & & & & & & & & & & &$
3. MECHANICAL:	
3-1. DIMENSIONS — —	— — — — — SEE DIMENSIONS DRAWING
3-2. FRAME — — —	— — — — — PLASTIC UL: 94V-0
3-3. IMPELLER — —	— — — — — PLASTIC UL: 94V-0
3-4. BEARING SYSTEM	— — — — — — Superflo BEARING
3-5. WEIGHT — — —	
4. ENVIRONMENTAL:	
4-1. OPERATING TEMPE	RATURE — — — — — — 10 TO +60 DEGREE C
4-2. STORAGE TEMPERA	TURE TO TO +70 DEGREE C
4-3. OPERATING HUMIDI	ITY — — — — — 5 TO 90 % RH
4-4. STORAGE HUMIDITY	Y — — — — — 5 TO 95 % RH
5. PROTECTION:	

5-1. LOCKED ROTOR PROTECTION

IMPEDANCE OF MOTOR WINDING PROTECTS MOTOR FROM FIRE IN 96 HOURS OF LOCKED ROTOR CONDITION AT THE RATED VOLTAGE.

5-2. POLARITY PROTECTION

BE CAPABLE OF WITHSTANDING IF REVERSE CONNECTION FOR POSITIVE AND NEGATIVE LEADS.

6. RE OZONE DEPLETING SUBSTANCES:

6-1. NO CONTAINING PBBs, PBB0s, CFCs, PBBEs, PBDPEs AND HCFCs.

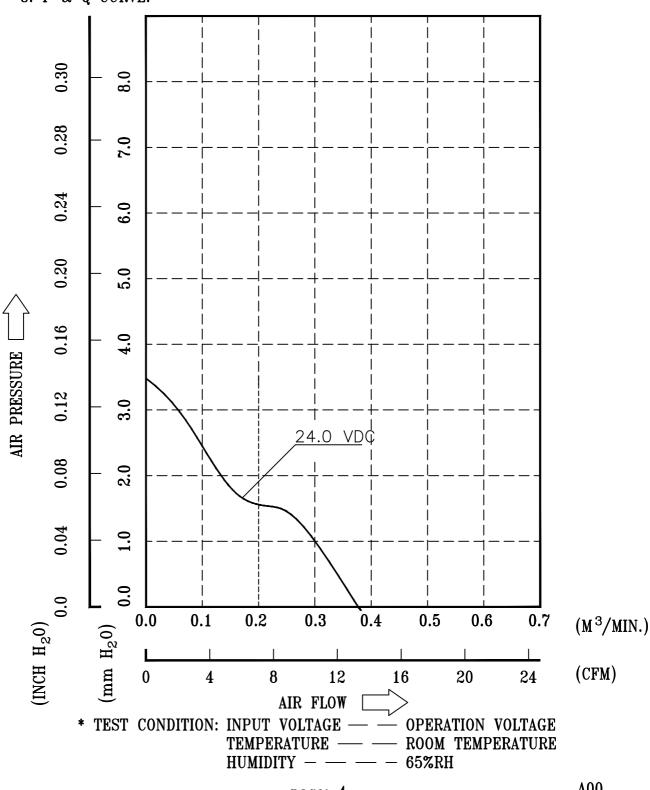
7. PRODUCTION LOCATION

7-1. PRODUCTS WILL BE PRODUCED IN CHINA OR THAILAND.

PART NO:

DELTA MODEL: AUB0524MD

8. P & Q CURVE:



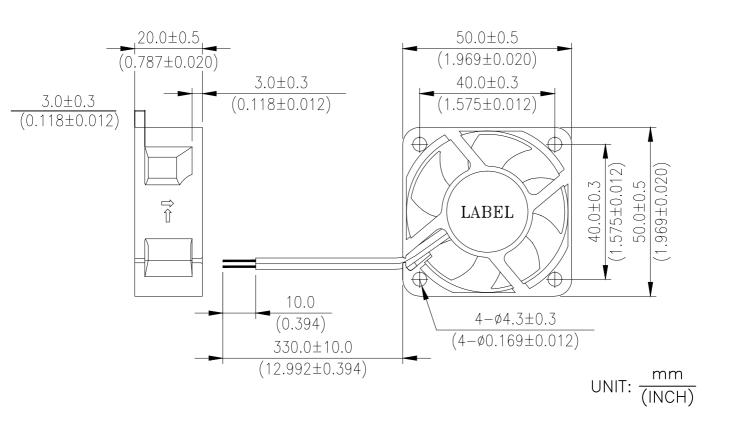
A00 page: 4

PART NO:			
DELTA MODEL:	AUB0524MD		

9. DIMENSION DRAWING:

LABEL:





UL 1007 -F- AWG #24

BLACK WIRE NEGATIVE(-)

RED WIRE POSITIVE(+)

page: 5 A00



Application Notice

- 1. Delta will not guarantee the performance of the products if the application condition falls outside the parameters set forth in the specification.
- 2. A written request should be submitted to Delta prior to approval if deviation from this specification is required.
- 3. Please exercise caution when handling fans. Damage may be caused when pressure is applied to the impeller, if the fans are handled by the lead wires, or if the fan was hard-dropped to the production floor.
- 4. Except as pertains to some special designs, there is no guarantee that the products will be free from any such safety problems or failures as caused by the introduction of powder, droplets of water or encroachment of insect into the hub.
- 5. The above-mentioned conditions are representative of some unique examples and viewed as the first point of reference prior to all other information.
- 6. It is very important to establish the correct polarity before connecting the fan to the power source. Positive (+) and Negative (-). Damage may be caused to the fans if connection is with reverse polarity, if there is no foolproof method to protect against such error specifically mentioned in this spec.
- 7. Delta fans without special protection are not suitable where any corrosive fluids are introduced to their environment.
- 8. Please ensure all fans are stored according to the storage temperature limits specified. Do not store fans in a high humidity environment. We highly recommend performance testing is conducted before shipping, if the fans have been stored over 6 months.
- 9. Not all fans are provided with the Lock Rotor Protection feature. If you impair the rotation of the impeller for the fans that do not have this function, the performance of those fans will lead to failure.
- 10. Please be cautious when mounting the fan. Incorrect mounting of fans may cause excess resonance, vibration and subsequent noise.
- 11. It is important to consider safety when testing the fans. A suitable fan guard should be fitted to the fan to guard against any potential for personal injury.
- 12. Except where specifically stated, all tests are carried out at room (ambient) temperature and relative humidity conditions of 25°C, 65% RH. The test value is only for fan performance itself.
- 13. Be certain to connect an " $4.7\mu F$ or greater" capacitor to the fan externally when the application calls for using multiple fans in parallel, to avoid any unstable power.

Doc. No: FMBG-ES Form 001 Rev. 0001 Date: June 24, 2009