

SPECIFICATION FOR APPROVAL

Customer.			
Description.	DC SUPERFLO	FAN	
Part No.		REV.	
Delta Model No.	AUB0812LB-AR00	REV	01
Sample Issue No.			
Sample Issue Date.	FEB-28-2007	7	

PLEASE SEND ONE COPY OF THIS SPECIFICATION BACK AFTER YOU SIGNED APPROVAL FOR PRODUC-TION PRE-ARRANGEMENT.

APPROVED BY	:	

DATE:_____

Delta Electronics Component Co., Ltd. Xi Nan District Shi Jie Town. Dong Guan City. Guangdong Province, China. P. R. C. TEL : 86-769-86329008 FAX : 86-769-86631589 PART NO:

DELTA MODEL:

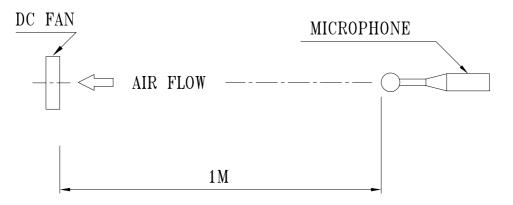
AUB0812LB-AR00

L	
INSULATION STRENGTH	10 MEG OHM MIN. AT 500 VDC (BETWEEN FRAME AND (+) TERMINAL)
DIELECTRIC STRENGTH	5 mA MAX. AT 500 VAC 60 Hz ONE MINUTE, (BETWEEN FRAME AND (+) TERMINAL)
EXTERNAL COVER	OPEN TYPE
LIFE EXPECTANCE	50,000 HOURS CONTINOUS OPERATION AT 40 °C WITH 15 ~ 65 %RH.
ROTATION	CLOCKWISE VIEW FROM NAME PLATE SIDE
OVER CURRENT SHUT DOWN	THE CURRENT WILL SHUT DOWN WHEN LOCKING ROTOR
INSULATION TYPE	UL: CLASS A
LEAD WIRE	UL 1007 AWG #24 BLACK WIRE NEGATIVE(-) RED WIRE POSITIVE(+) BLUE WIRE LOCK SIGNAL(-R00)

NOTES: 1. ALL READINGS ARE MEASURED AFTER STABLY WARMING UP THROUGH 10 MINUTES AT ROOM TEMPERATURE.

2. THE VALUES WRITTEN IN PARENS, (), ARE LIMITED SPEC.

3. ACOUSTICAL NOISE MEASURING CONDITION:



NOISE IS MEASURED AT RATED VOLTAGE IN FREE AIR IN ANECHOIC CHAMBER WITH B & K SOUND LEVEL METER WITH MICROPHONE AT A DISTANCE OF ONE METER FROM THE FAN INTAKE. Delta Electronics Component Co., Ltd. Xi Nan District Shi Jie Town, Dong Guan City. Guangdong Province, China. P. R. C.

TEL : 86-769-86329008 FAX : 86-769-86631589

SPECIFICATION FOR APPROVAL

Customer:		
Description:	DC SUPERFLO FAN	
Customer P/N:		
Delta Model NO.:	AUB0812LB-AR00	
Sample Rev:	01	Issue NO:
Sample Issue Date:	FEB-28-2007	Quantity:

1. SCOPE:

THIS SPECIFICATION DEFINES THE ELECTRICAL AND MECHANICAL CHARACTERISTICS OF THE DC BRUSHLESS AXIAL FAN. THE FAN MOTOR IS WITH SINGLE PHASE AND FOUR POLES.

2. CHARACTERS:

ITEM	DESCRIPTION
RATED VOLTAGE	12 VDC
START VOLTAGE (ENVIRONMENT	5.0 VDC
OPERATION VOLTAGE	5.0~13.8 VDC
INPUT CURRENT	0.10 (MAX. 0.14) A
INPUT POWER	1.20 (MAX. 1.68) W
SPEED	2400 R.P.M. (REF.)
MAX. AIR FLOW (AT ZERO STATIC PRESSURE)	0.78 (MIN. 0.70) M ³ /MIN. 27.59 (MIN. 24.83) CFM
MAX.AIR PRESSURE (AT ZERO AIRFLOW)	$\begin{array}{c} 2.11 \ (\text{MIN. } 1.71) \ \text{mmH}_20 \\ 0.083 \ (\text{MIN. } 0.067) \ \text{inchH}_20 \end{array}$
ACOUSTICAL NOISE (AVG.)	27.0 (MAX. 31.0) dB-A
INSULATION TYPE	UL: CLASS A

(continued)

page: 1

PART NO: DELTA MODEL: AUB0812LB-AR00

3. MECHANICAL:

3–1. DIMENSIONS	SEE	DIMENSIONS DRAWING
3–2. FRAME		PLASTIC UL: 94V-0
3–3. IMPELLER		PLASTIC UL: 94V-0
3-4. BEARING SYSTEM		- SUPERFLO BEARING
3-5. WEIGHT		53.0 GRAMS

4. ENVIRONMENTAL:

4-1.	OPERATING TEMPERATURE	-10	TO	+6	30 I	DEG	REF	C C
4-2.	STORAGE TEMPERATURE	-40	T0	+7	75 I	DEGI	REE	C C
4-3.	OPERATING HUMIDITY			5	Т0	90	%	RH
4 - 4.	STORAGE HUMIDITY			5	Т0	95	%	RH

5. PROTECTION:

5–1. LOCKED ROTOR PROTECTION

IMPEDANCE OF MOTOR WINDING PROTECTS MOTOR FROM FIRE IN 96 HOURS OF LOCKED ROTOR CONDITION AT THE RATED VOLTAGE.

5-2. POLARITY PROTECTION

BE CAPABLE OF WITHSTANDING IF REVERSE CONNECTION FOR POSITIVE AND NEGATIVE LEADS.

6. RE OZONE DEPLETING SUBSTANCES:

6-1. NO CONTAINING PBBs, PBBOs, CFCs, PBBEs, PBDPEs AND HCFCs.

7. PRODUCTION LOCATION

7-1. PRODUCTS WILL BE PRODUCED IN CHINA OR THAILAND

A00

PART NO:

DELTA MODEL: AUB0812LB-AR00

8. BASIC RELIABILITY REQUIREMENT:

- 8–1. THERMAL CYCLING LOW TEMPERATURE: -40°C HIGH TEMPERATURE: +80°C SOAK TIME: 30 MINUTES TRANSITION TIME < 5 MINUTES DUTY CYCLES: 5
- 8-2. HUMIDITY EXPOSURE TEMPERATURE: +25°C ~ +65°C HUMIDITY: 90-98% RH @ +65°C FOR 4 HOURS/CYCLE POWER: NON-OPERATING TEST TIME: 168 HOURS
- 8-3. VIBRATION TEMPERATURE: +25°C ORIENTATION: X, Y, Z POWER: NON-OPERATING VIBRATION LEVEL: OVERALL gRMS=3.2

1000

FREQUENCY(Hz)PSD(G^2/Hz)100.040200.100400.1008000.002

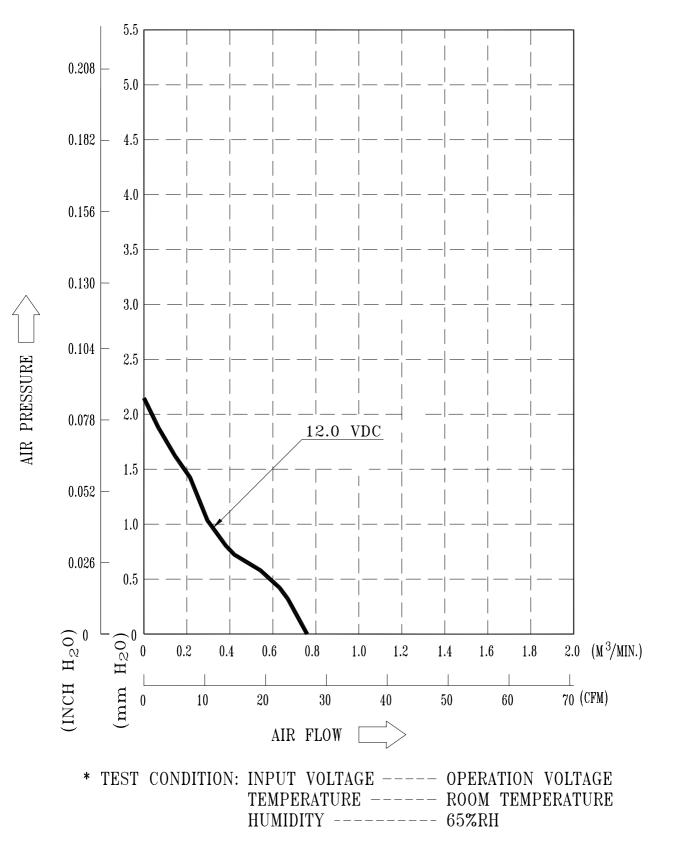
TEST TIME: 2 HOURS ON EACH ORIENTATION

0.002

- 8-4. MECHANICAL TEMPERATURE: +20°C SHOCK ORIENTATION: X, Y, Z POWER: NON-OPERATING ACCELERATION: 20 G MIN. PULSE: 11 ms HALF-SINE WAVE NUMBER OF SHOCKS: 5 SHOCKS FOR EACH DIRECTION
- 8-5. LIFE TEMPERATURE: MAX. OPERATING TEMPERATURE POWER: OPERATING DURATION: 1000 HOURS MIN.

DELTA MODEL: AUB0812LB-AR00

9. P & Q CURVE:

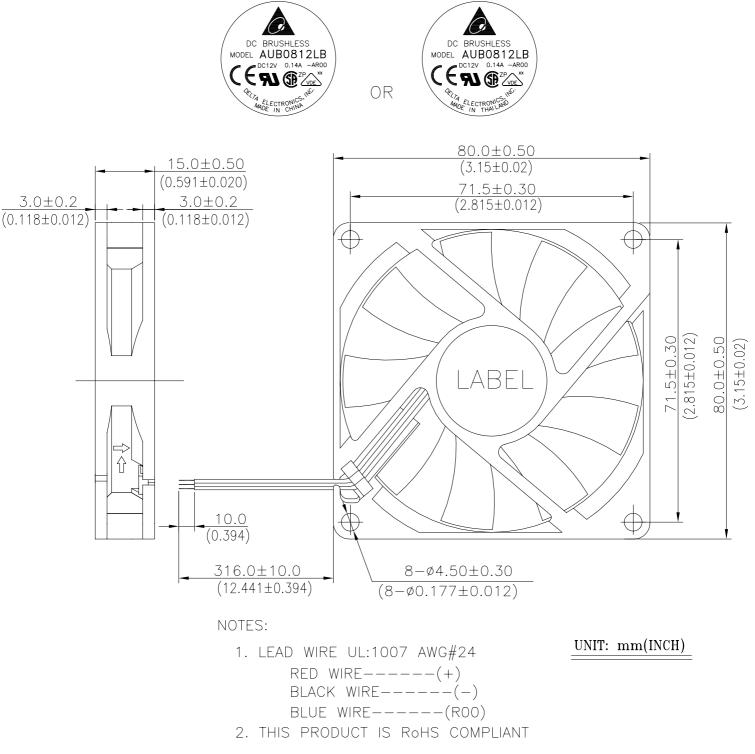


PART NO:

DELTA MODEL: AUB0812LB-AR00

10. DIMENSION DRAWING:

LABEL:



page: 6

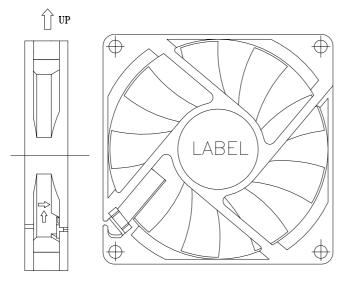
A00

PART NO.:

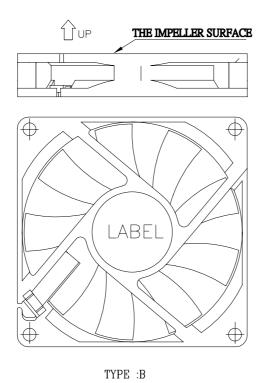
DELTA MODEL: AUB0812LB-AR00

11. SLEEVE BEARING FAN MOUNTING TYPE :

WE SUGGEST THAT THE FAN IS MOUNTED AS THE TYPE A OR B.IF YOU WOULD LIKE TO HAVE OTHER MOUNTING TYPE, PLEASE CONTACT US.



TYPE :A



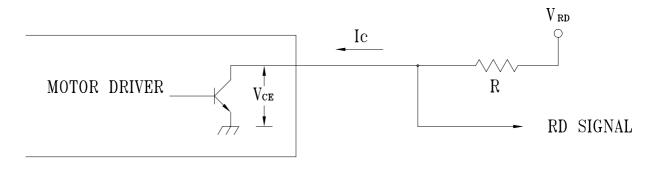




PART NO:	
DELTA MODEL:	AUB0812LB-AR00

12. ROTATION DETECT (RD) SIGNAL:

12–1. OUTPUT CIRCUIT – OPEN COLLECTOR MODE:

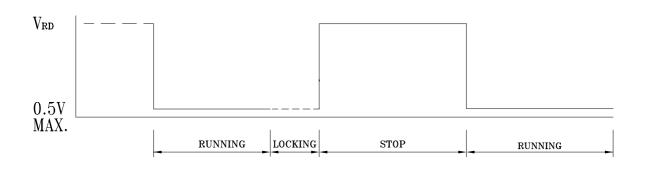


CAUTION:

THE LEAD WIRE OF RD SIGNAL CAN NOT TOUCH THE LEAD WIRE OF POSITIVE OR NEGATIVE.

2. SPECIFICATION:

3. ROTATION DETECT WAVEFORM:





Application Notice

- 1. Delta will not guarantee the performance of the products if the application condition falls outside the parameters set forth in the specification.
- 2. A written request should be submitted to Delta prior to approval if deviation from this specification is required.
- 3. Please exercise caution when handling fans. Damage may be caused when pressure is applied to the impeller, if the fans are handled by the lead wires, or if the fan was hard-dropped to the production floor.
- 4. Except as pertains to some special designs, there is no guarantee that the products will be free from any such safety problems or failures as caused by the introduction of powder, droplets of water or encroachment of insect into the hub.
- 5. The above-mentioned conditions are representative of some unique examples and viewed as the first point of reference prior to all other information.
- 6. It is very important to establish the correct polarity before connecting the fan to the power source. Positive (+) and Negative (-). Damage may be caused to the fans if connection is with reverse polarity, if there is no foolproof method to protect against such error specifically mentioned in this spec.
- 7. Delta fans without special protection are not suitable where any corrosive fluids are introduced to their environment.
- 8. Please ensure all fans are stored according to the storage temperature limits specified. Do not store fans in a high humidity environment. We highly recommend performance testing is conducted before shipping, if the fans have been stored over 6 months.
- 9. Not all fans are provided with the Lock Rotor Protection feature. If you impair the rotation of the impeller for the fans that do not have this function, the performance of those fans will lead to failure.
- 10. Please be cautious when mounting the fan. Incorrect mounting of fans may cause excess resonance, vibration and subsequent noise.
- 11. It is important to consider safety when testing the fans. A suitable fan guard should be fitted to the fan to guard against any potential for personal injury.
- 12. Except where specifically stated, all tests are carried out at room (ambient) temperature and relative humidity conditions of 25°C, 65% RH. The test value is only for fan performance itself.
- 13. Be certain to connect an "4.7μF or greater" capacitor to the fan externally when the application calls for using multiple fans in parallel, to avoid any unstable power.



CERTIFICATION RECORD

The company named below has been authorized by CSA International to represent the products listed in this record as "CSA Certified" and to affix the CSA Mark to these products according to the terms and conditions of the CSA Service Agreement and applicable CSA program requirements (including additional Markings).

File No: 091949 0 000

Class No: 3812 01 FANS AND BLOWERS

SUBMITTOR

Delta Electronics, Inc.
31-1 Shien Pam Rd
Kuei Shan Industrial Zone
Taoyuan Hsien, 333
Taiwan

FACTORIES

4510824	Delta Electronics, Inc. 31-1 Shien Pam Rd Kuei Shan Industrial Zone Taoyuan Hsien, 333 Taiwan
4554827	Delta Electronics Component (Dongguan)Co., Ltd. Delta Plant 4, Delta Ind Estate Shigie Town Dongguan City, Guangdong 523308 China
4672496	Delta Electronics Components (Wujiang) Ltd. 18 Jiang Xing East Road Yun Dong Deveolopment Zone Song Ling Town Wujiang, Jiangsu China
4678360	Delta Electronics (Thailand) Public Co., Ltd. 111 Moo 9 Wellgrow Ind Estate Bangna-Trad Rd

 $http://directories.csa-international.org/xml_transform.asp?xml=certxml/091949_0_000-3812-01.xml\&xsl=xsl/certrec.xsl$

AUB0624HHB	24	110	F00 F05 R00 R05
AUB0624L	24	140	-
AUB0624LB	24	60	F00 F05 R00 R05
AUB0624LD	24	50	-
AUB0624MD	24	60	-
AUB0624HD	24	80	-
AUB0624HHD	24	110	-
AUB0624VHD	24	140	-
ASB0605LD	5	210	-
ASB0605MD	5	290	-
ASB0605HD	5	360	-
ASB0605HHD	5	500	-
ASB0612LD	12	110	-
ASB0612MD	12	140	-
ASB0612HD	12	170	-
ASB0612HHD	12	230	-
ASB0612VHD	12	270	-
ASB0624LD	24	50	-
ASB0624MD	24	60	-
ASB0624HD	24	80	-
ASB0624HHD	24	110	-
ASB0624VHD	24	140	
AUB0624M	24	160	-
AUB0624MB	24	80	F00 F05 R00 R05
AUB0624SH	24	200	STD R00 F00
AUB0624VH	24	180	STD R00 F00
AUB0624VHB	24	150	F00 F05 R00 R05
AUB0648EH	48	210	STD R00 F00
AUB0648SH	48	140	STD R00 F00
AUB0648VH	48	110	STD R00 F00
 Note: Series AUB06XXX 1. Impellers removable without tools. 2. Condition of Acceptability: Accessibility to live parts to be determined at the end product. 	use of		
		200	

AUB812HB	12	200	STD R00 F00
AUB0812HHB	12	240	STD R00 F00
AUB0812LB	12	140	STD R00 F00
AUB0812LLB	12	110	STD R00 F00

 $http://directories.csa-international.org/xml_transform.a...xml=certxml/091949_0_000-3812-01.xml\&xsl=xsl/certrec.xsl~(12~of~64)2006/1/11~ \bot 4 ~ 08:23:01~ Lagrange and the state of the st$



GPWV2.E132003 Fans, Electric - Component

Page Bottom

Print-friendly version

Questions?

Previous Page

E132003

Fans, Electric - Component

See General Information for Fans, Electric - Component

DELTA ELECTRONICS INC 14TH FL 266 2ND WEN-HWA RD, SEC 1 LINKOU TAIPEI HSIEN 244, TAIWAN

Model AFB followed by 0405, 0412, followed by HA, HHA, LA or MA, followed by (Y), where (Y) may be xxxxx, where x may be A through Z, 0 through 9, "-" or blank; Model AFB followed by 0505, followed by HB, LB or MB, followed by (Y), where (Y) may be xxxxx, where x may be A through Z, 0 through 9, "-" or blank; Model AFB followed by 0512, followed by HB, HHB, LB or MB, followed by (Y), where (Y) may be xxxxx, where x may be A through Z, 0 through 9, "-" or blank; Model AFB followed by 0605, followed by H. L or M, followed by R00, R05, RR0 or RR05, followed by (Y), where (Y) may be xxxxx, where x may be A through Z, 0 through 9, "-" or blank; Model AFB followed by 0805, followed by H, L or M; Model AFB followed by 0612, 0624, followed by EH, SH VH; Model AFB0612LB followed by (Y), where (Y) may be xxxxx, where x may be A through Z, 0 through 9, "-" or blank; Model AFB followed by 0612, 0624, 0812, 0824, 0912 or 0924, followed by H, HB, HH, HHB, LB, LLB, MB, SHB or VHB, followed by (Y), where (Y) may be xxxxx, where x may be A through Z, 0 through 9, "-" or blank; Models ASB0412MA, ASB0412LA, ASB0405MA; Model ASB followed by 0405, 0412, followed by HA, HHA, LA or MA, followed by (Y), where (Y) may be xxxxx, where x may be A through Z, 0 through 9, "-" or blank; Model ASB followed by 0505, followed by HB, LB or MB, followed by (Y), where (Y) may be xxxxx, where x may be A through Z, 0 through 9, "-" or blank; Model ASB followed by 0512, 0524, followed by HB, HHB, LB or MB, followed by (Y), where (Y) may be xxxxx, where x may be A through Z, 0 through 9, "-" or blank; Model ASB followed by 0812, 0824, followed by HB, HHB, LB, LLB, MB, SHB or VHB, followed by (Y), where (Y) may be xxxxx, where x may be A through Z, 0 through 9, "-" or blank; Model ASB followed by 0612 or 0624, followed by H, HH, L or M, followed by (Y), where (Y) may be xxxxx, where x may be A through Z, 0 through 9, "-" or blank; Model ASB followed by 0812, followed by L or M; Model ASB followed by 0912 or 0924, followed by H, L or M, followed by (Y), where (Y) may be xxxxx, where x may be A through Z, 0 through 9, "-" or blank; Model AUB followed by 0505, 0512 or 0524, followed by HB, HHB, LB or MB, followed by (Y), where (Y) may be xxxxx, where x may be A through Z, 0 through 9, "-" or blank; Model AUB followed by 0612, 0624, followed by H, HH, L or M, followed by (Y), where (Y) may be xxxxx, where x may be A through Z, 0 through 9, "-" or blank; Model AUB followed by 0912, 0924, followed by H, HH, L, M or VH, followed by (Y), where (Y) may be xxxxx, where x may be A through Z, 0 through 9, "-" or blank; Model AUB followed by 0612 or 0624, followed by L, M, H or HH, followed by (Y), where (Y) may be xxxxx, where x may be A through Z, 0 through 9, "-" or blank; Model AUB followed by 0812 or 0824, followed by HB, HHB, LB, LLB, MB, SHB or VHB, followed by (Y), where (Y) may be xxxxx, where x may be A through Z, 0 through 9, "-" or blank; Model AUB followed by 0924, followed by L, M, H, HH or VH, followed by (Y), where (Y) may be xxxxx, where x may be A through Z, 0 through 9, "-" or blank; Model BFB followed by 1212, followed by H, HH, L, LL, M or VH, followed by (Y), where (Y) may be xxxxx, where x may be A through Z, 0 through 9, "-" or blank; Model BFB followed by 1224, followed by H, HH, L, LL, M or VH, followed by (Y), where (Y) may be xxxxx, where x may be A through Z, 0 through 9, "-" or blank; Model BFB followed by 1248, followed by H, HH, L, LL, M, followed by (Y), where (Y) may be xxxxx, where x may be A through Z, 0 through 9, "-" or blank; Model BFC followed by 1012, followed by A, B or C, followed by (Y), where (Y) may be xxxxx, where x may be A through Z, 0 through 9, "-" or blank; Model DFB followed by 0405 or 0412, followed by H, L, LL, M, followed by (Y), where (Y) may be xxxxx, where x may be A through Z, 0 through 9, "-"

VDE Prüf- und Zertifizierungsinstitut

GUTACHTEN MIT FERTIGUNGSÜBERWACHUNG CERTIFICATE OF CONFORMITY WITH FACTORY SURVEILLANCE

Delta Electronics Inc. 186 Ruey Kuang Road NEIHU TAIPEI (114) TAIWAN

ist berechtigt, für ihr Produkt / is authorized to use for their product

Einbauventilator für IT-Geräte Fan for building-in, IT-equipment

die hier abgebildeten markenrechtlich geschützten Zeichen für die ab Blatt 2 aufgeführten Typen zu benutzen / the legally protected Marks as shown below for the types referred to on page 2 ff.



Geprüft und zertifiziert nach / Tested and certified according to

DIN EN 60950-1 (VDE 0805 Teil 1):2003-03; EN 60950-1:2001 IEC 60950-1(ed.1)

VDE Prüf- und Zertifizierungsinstitut VDE Testing and Certification Institute Zertifizierungsstelle Certification

VDE VERBAND DER ELEKTROTECHNIK ELEKTRONIK INFORMATIONSTECHNIK e.V. Aktenzeichen: 1164100-2611-0001 / 50676 *File ref.:*

Ausweis-Nr. 1764 Blatt 1 Certificate No. Page Weitere Bedingungen siehe Rückseite und Folgeblätter / further conditions see overleef and following pages

Offenbach, 1994-06-08 (letzte Änderung/updated 2005-01-26)



VDE Prüf- und Zertifizierungsinstitut Gutachten mit Fertigungsüberwachung

Ausweis-Nr. /	Blatt /
Licence No.	page
1764	9

Name und Sitz des Genehmigungs-Inhabers / Name and registered seat of the Licence holder Delta Electronics Inc., 186 Ruey Kuang Road, NEIHU TAIPEI (114), TAIWAN

Aktenzeichen / File ref. 1164100-2611-0001 / 50676 / FG13 / DO
 letzte Änderung / updated
 Datum / Date

 2005-01-26
 1994-06-08

Dieses Blatt gilt nur in Verbindung mit Blatt 1 des Gutachtens mit Fertigungsüberwachung Nr. 1764. This supplement is only valid in conjunction with page 1 of the Certificate of Conformity with factory surveillance No. 1764.

EFC0412BD	DC 12 V
FFB0912HHE/VHE/SHE/EHE	DC 12V
FFB0924HHE/VHE/SHE/EHE	DC 24V
BFB0405LA/MA/HA/HHA	DC 5V
BFB0412LA/MA/HA/HHA	DC 12V
BFB04505LA/MA/HA/HHA	DC 5V
BFB04512LA/MA/HA/HHA	DC 12V
BFB0505LA/MA/HA/HHA	DC 5V
BFB0512LA/MA/HA/HHA	DC 12V
BFB03505LR/MR/HR	DC 5V
AFB0712LA/MA/HA/HHA/VHA	DC 12V
EFB1548LG/MG/HG/HHG/VHG	DC 48V
EFB1748LG/MG/HG/HHG/VHG	DC 48V
EFC1248EE	DC 48V
AFB1524L/M/H/HH	DC 24V
AFB1724L/M/H/HH	DC 24V
BFB0305LP/MP/HP	DC 5V
BFB03505LP/MP/HP	DC 5V
AFB0605LB/MB/HB/HHB	DC 5V (neue Ausführung / new design)
AFB0612LB/MB/HB/HHB/VHB	DC 12V (neue Ausführung / new design)
AFB0624LB/MB/HB/HHB/VHB	DC 24V (neue Ausführung / new design)
SUB0212MH/H/HH/VH	DC 12V
FFB0948HHE/VHE/SHE	DC 48V
AFB1548L/M/H	DC 48V
AFB1748L/M/H	DC 48V
FFB1212SHE/EHE	DC 12V
FFB1224SHE/EHE	DC 24V
FFB1248VHE/SHE/EHE	DC 48V
AUB0605LB/MB/HB/HHB	DC 5V
AUB0612LB/MB/HB/HHB/VHB	DC 12V
AUB0624LB/MB/HB/HHB/VHB	DC 24V
FFB0812HHE/VHE/SHE/EHE	DC 12V
FFB0824HHE/VHE/SHE/EHE	DC 24V
FFB0848HHE/VHE/SHE	DC 48V
BFB0405LP/MP/HP	DC 5V
BFB04505LP/MP/HP	DC 5V
BFB0505LP/MP/HP	DC 5V
EFB0612LA/MA/HA/HHA	DC 12V
EFB0812LE/ME/HE/HHE	DC 12V
EFB0824LE/ME/HE/HHE	DC 24V
AUB0812LLB/LB/MB/HB/HHB/VHB/	

Fortsetzung siehe Blatt 10 / continued on page 10

VDE Testing and Certification Institute * Institut VDE d'Essais et de Certification

